SUPPORTED BY **İŞBANK**


REIDIN-GYODER NEW HOME
PRICE INDICES APRIL 2017
RESULTS

r_{ISSUE}









According to the results of REIDIN-GYODER New Home Price Index in March 2017 there is 0.46% increase with respect to the previous month and in compliance with April 2016 there is 2.71% increase.

According to the results of REIDIN-GYODER New Home Price Index in April 2017
"Branded Projects" in Istanbul Asian side shows 0.50% increase and 0.23% increase in European side.

According to the results of REIDIN-GYODER New Home
Price Index in April 2017 there is an increase of 0.40% in 1+1 flat type; increase of 0.51% in 2+1 flat type; increase of 0.57% in 3+1 flat type and increase of 0.33% in 4+1 flat type with respect to the previous month.

According to the results of REIDIN-GYODER New Home Price Index in April 2017 there is 0.35% increase in 51-75sqm size; 0.65% increase in 76-100sqm; 0.34% increase in 101-125sqm size; 0.52% increase in 126-150sqm but 0.27% increase in 151sqm and bigger sized properties with respect to the previous month.

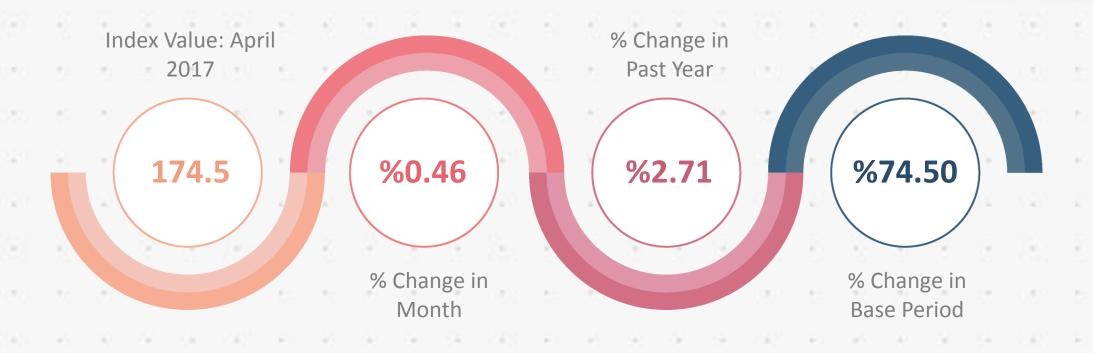




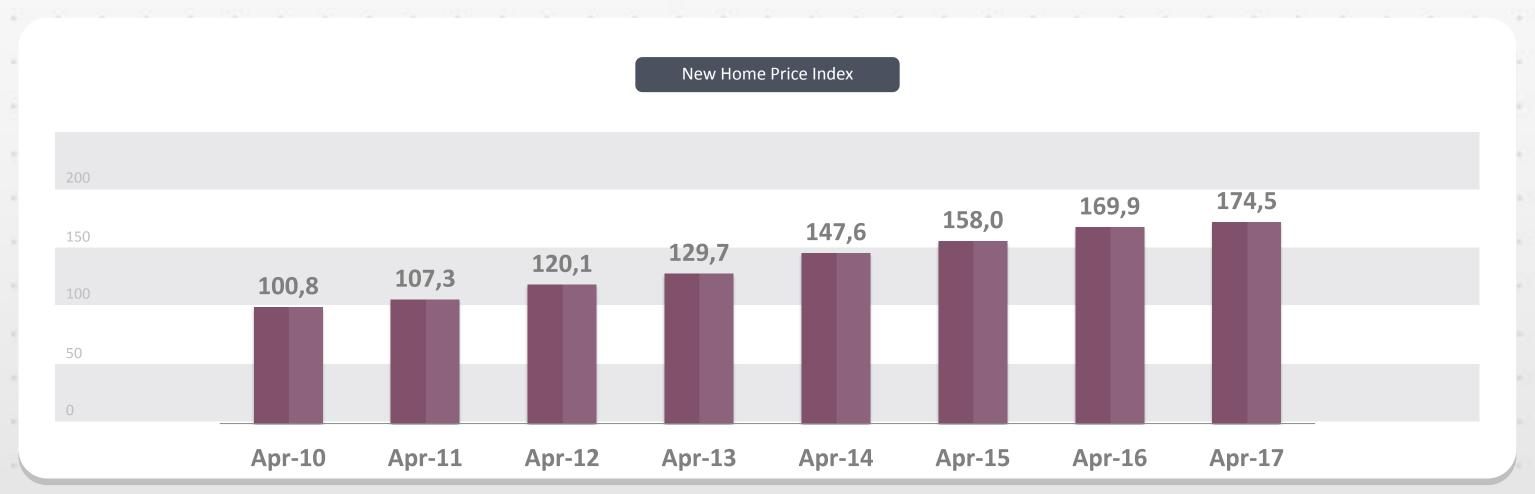








(January 2010 = 100)



According to the results of REIDIN-GYODER New Home Price Index in March 2017 there is 0.46% increase with respect to the previous month and in compliance with April 2016 there is 2.71% increase.



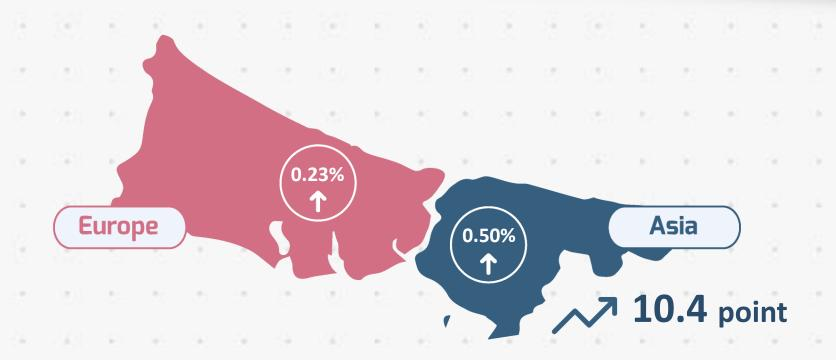




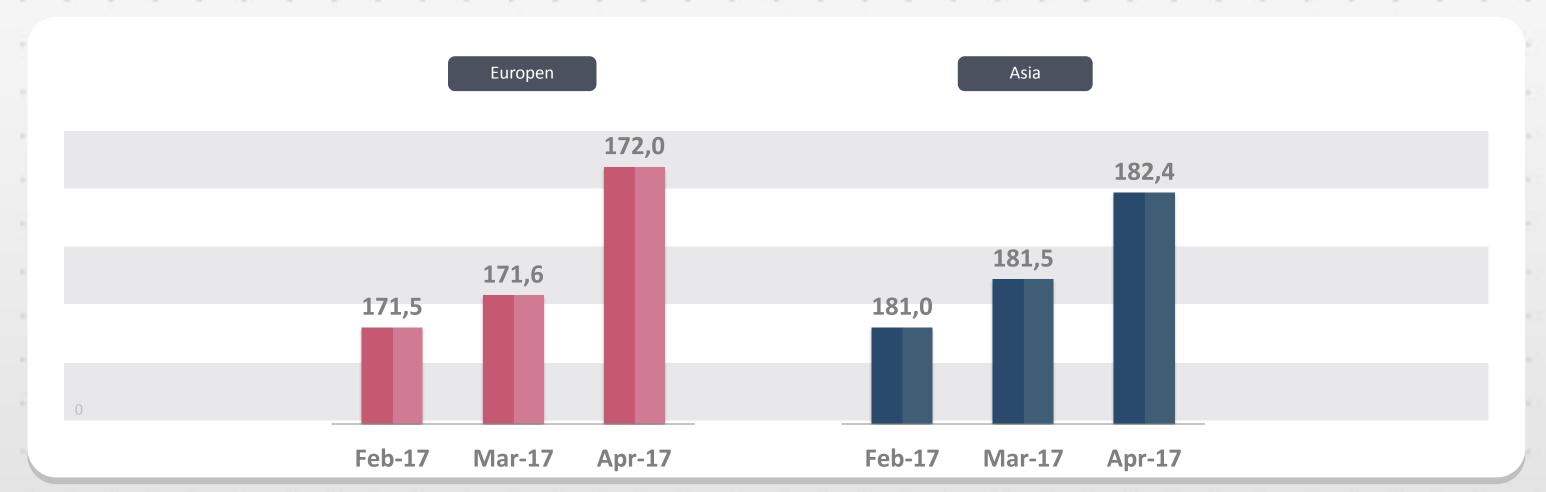




According to the results of REIDIN-GYODER New Home Price Index in April 2017 "Branded Projects" in Istanbul Asian side shows 0.50% increase and 0.23% increase in European side.



(January 2010 = 100)







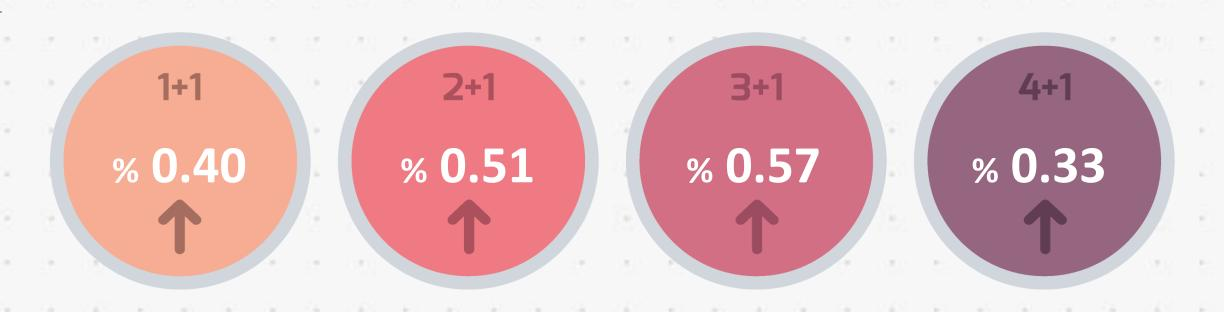




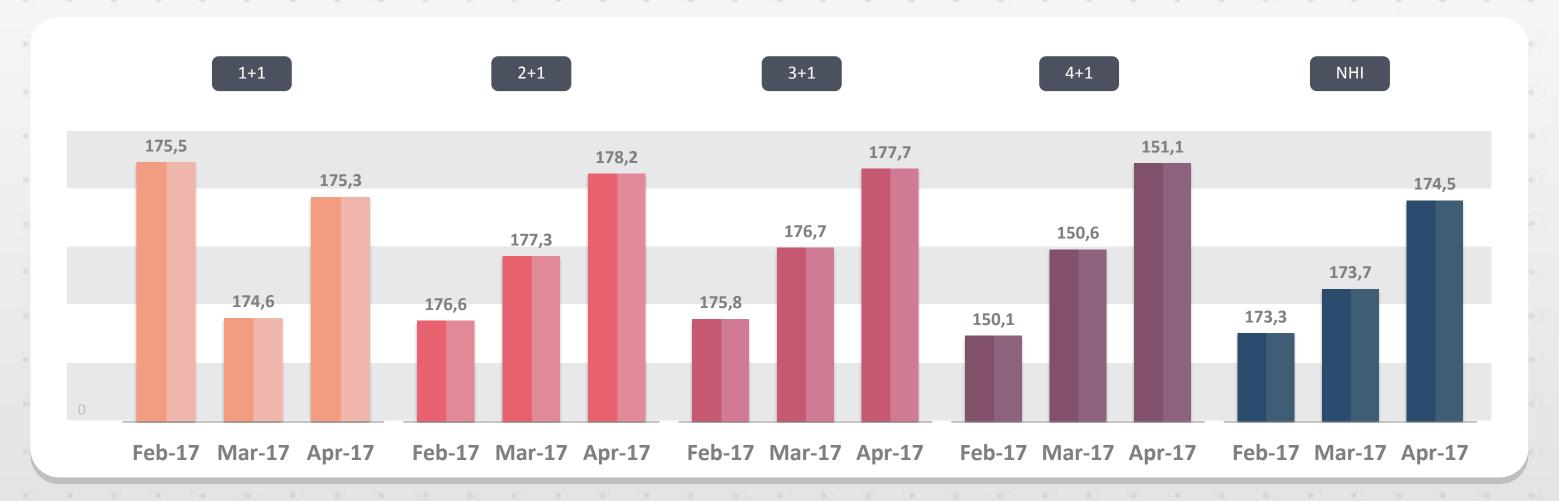
TYPE OF HOUSES: NUMBER OF ROOMS



According to the results of REIDIN-GYODER New Home Price Index (NHI) in April 2017 there is an increase of 0.40% in 1+1 flat type; increase of 0.51% in 2+1 flat type; increase of 0.57% in 3+1 flat type and increase of 0.33% in 4+1 flat type with respect to the previous month.



(January 2010 = 100)





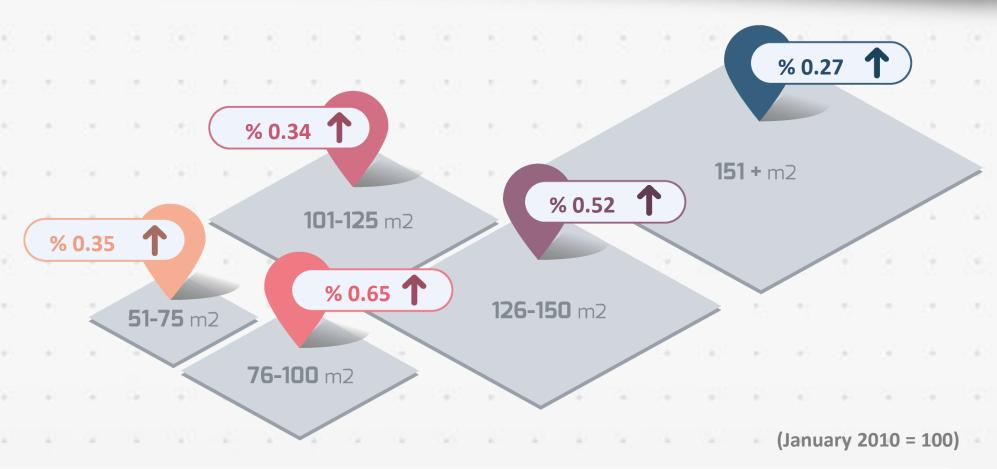


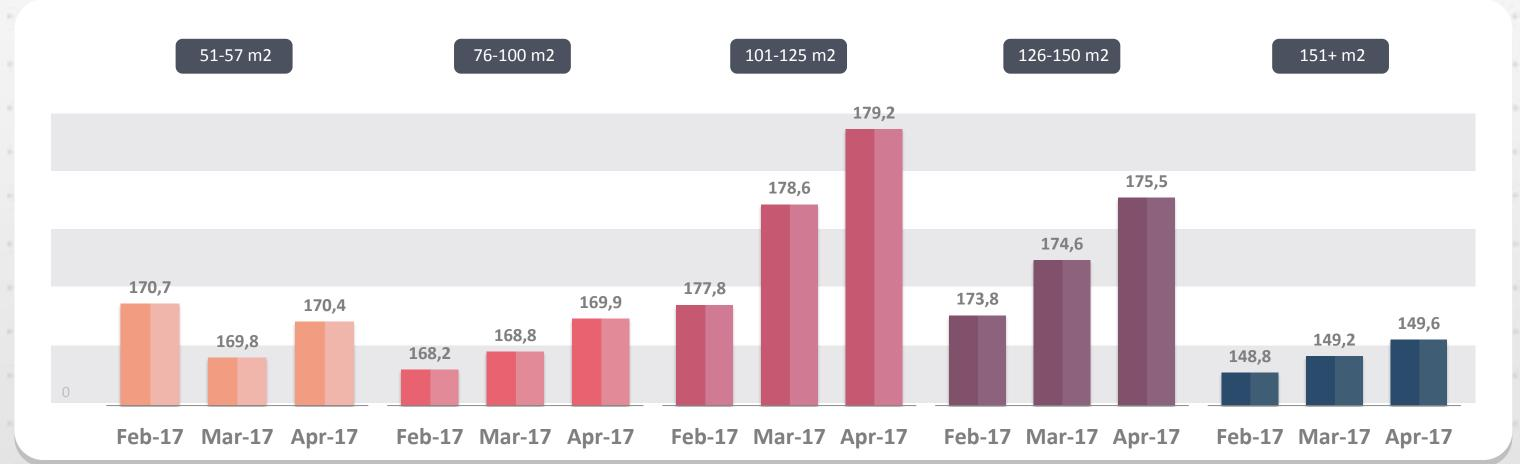


REIDIN-GYODER NEW HOME PRICE INDEX TYPE OF HOUSES: SIZE RANGE



According to the results of REIDIN-GYODER New Home Price Index in April 2017 there is 0.35% increase in 51-75sqm size; 0.65% increase in 76-100sqm; 0.34% increase in 101-125sqm size; 0.52% increase in 126-150sqm and 0.27% increase in 151sqm and bigger sized properties with respect to the previous month.







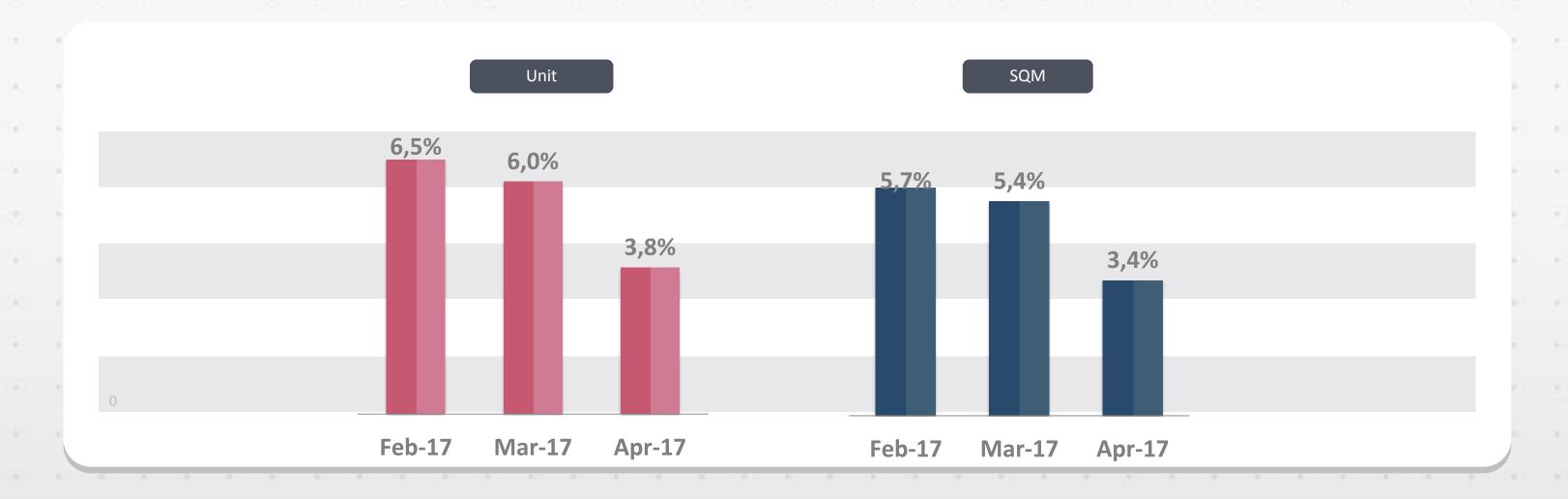






% CHANGE IN NEW HOUSING STOCK





Last month's data are provisional.









What Is?

The monthly REIDIN-GYODER New Home Price Index, supported by iŞBANK, is developed from the properties of corporate real estate investment firms generally known as "Branded Projects", and recently has been produced in many countries like USA, Australia, Canada.

Methodology

This monthly Index uses a "stratified median index" approach for index calculation—an approach that is widely used for indexing housing prices. Taken January 2010 (January 2010=100) as the base period, is calculated with the formula of Laspeyres.

Coverage

REIDIN-GYODER New Home Price Index is calculated on 70 projects and with a monthly average number of 22.500 properties presented by 32 developers.







PARTICIPANT DEVELOPERS









































































